





· Diagnosing the Equine Neck and

Lameness Connection

What's in This Newsletter

- U.S. Open Polo Championship Best **Playing Ponies**
- Make Us a Part of Your Team

veterinarians at Palm Beach Equine Clinic (PBEC) in Wellington, FL, can help with an overall examination of the horse that includes a full body review. Lameness is not always caused by issues in the legs or hooves; with increasing frequency, the horse's neck is being diagnosed as the root

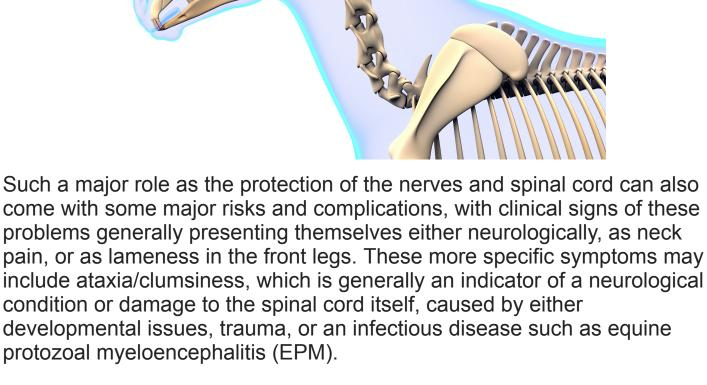
Lameness can be a difficult issue to pinpoint in horses, but the

Diagnosing the Equine Neck

and Lameness Connection

of the issue. Thanks to the incredible diagnostic imaging suite at PBEC, veterinarians can get a clearer look at all equine body parts to diagnose and treat lameness. The Anatomy of the Equine Neck and What Can Go Wrong The equine neck is composed of seven cervical vertebrae running from the head to the thorax, named C1 through C7, and each articulating with the other. The primary purposes of the neck are to move the head and to protect and transport the spinal cord and nerves, which run through the

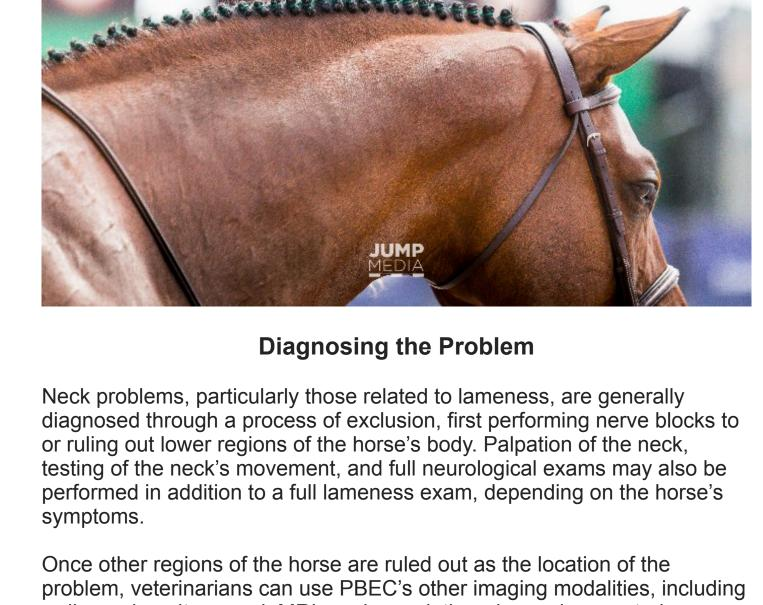
middle of the vertebrae.



Issues such as nerve impingement from the spinal cord, arthritis of the

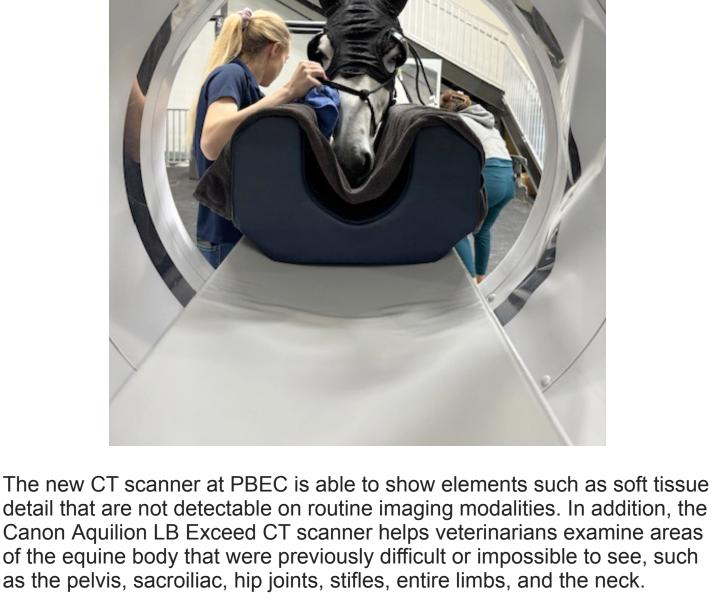
articular facet joints of the vertebrae, neck trauma, or inflammatory

diseases can easily translate to lameness in the forelimbs.



radiographs, ultrasound, MRI, nuclear scintigraphy, and computed tomography (CT) to get a clear picture of what's wrong, make a precise

surgical plan if needed, and design comprehensive treatment plans. PBEC is the only facility in South Florida with a Canon Aquilion LB Exceed CT scanner, and it is available for referring veterinarians. PBEC's new CT scanner makes that process easier, faster, and more precise.



"The neck is a really difficult area to image," Dr. Karen Beste, a boardcertified surgeon at PBEC and the head of the imaging team. "Routine

radiographs don't provide 3D detail. We can add contrast for myelograms,

see detailed changes that may impact a horse's ability to perform and be a

which allows us to look for dynamic compressions in the spine. We can

While PBEC's Canon Aquilion LB Exceed CT scanner has incredible technology, it's nothing without the experts that manage the scanning process and those that read and interpret the scans, including boardcertified radiologists Dr. Sarah Puchalski and Dr. Stacie Aarsvold, who look at every scan. Once a solid diagnosis is reached, the proper treatment protocols can be prescribed. Depending on the root of the problem, possible treatments may include shockwave therapy, regenerative therapies such as interleukin-1 receptor antagonist protein (IRAP) therapy or platelet-rich plasma (PRP) therapy, or one of the most common treatments, injections of the facet

In the case of facet joint injections, veterinarians at PBEC can medicate under ultrasound guidance, guiding a needle into the joints and delivering corticosteroids or similar medication. Surgery is also an option as a final

In milder cases, treatments may also simply call for increased time off,

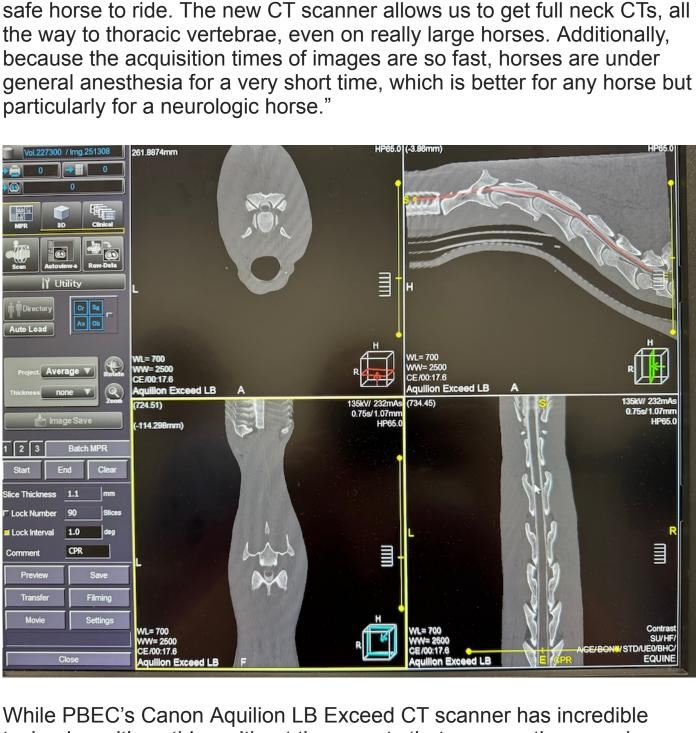
chiropractic treatments, or the administration of non-steroidal anti-

joints.

approach to severe complications.

inflammatory (NSAID) medications.

If you suspect any issues with your horse's neck, contact Palm Beach Equine Clinic any time by calling 561-793-1599 to schedule an appointment.

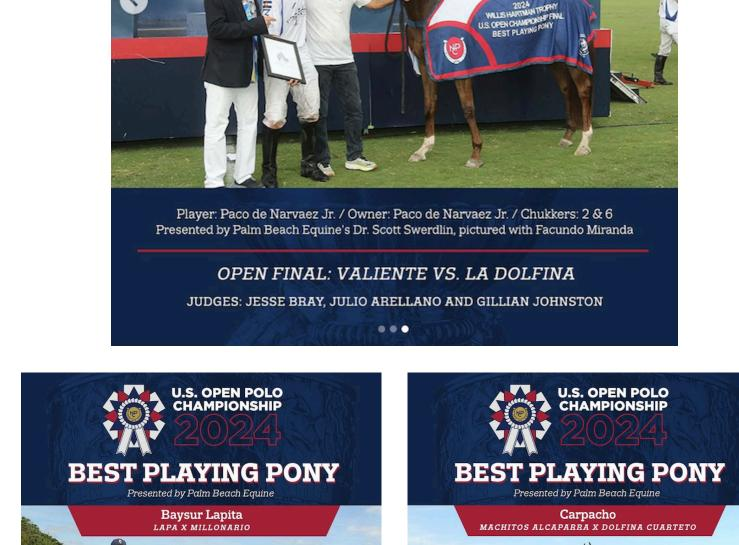


Congratulations at the U.S. Open Polo Championship

BEST PLAYING PONY

Presented by Palm Beach Equine

Antu Walung Chavetita CHAVETITA X OPEN SENSACION





Player: Poroto Cambiaso / Owner: Federico Farina / Chukker: 1 Pictured with Carlos Ochoa and Juan Aneas

OPEN SEMIFINAL I: COCA-COLA VS. LA DOLFINA

JUDGES: JESSE BRAY, FACUNDO OBREGON AND TOMMY COLLINGWOOD

Player: Mariano "Peke" Gonzalez Jr. / Owner: Mariano "Peke" Gonzalez Jr. / Chukkers: 2 & 6 Pictured with Mariano Gonzalez Sr. and Gerardo Ugarte Silva

OPEN SEMIFINAL II: VALIENTE VS. PILOT

JUDGES: JESSE BRAY, FACUNDO OBREGON AND TOMMY COLLINGWOOD



ABOUT THE CLINIC

MEET THE VETERINARIANS CONTACT PALM BEACH EQUINE CLINIC

CLINIC SERVICES